Inspired by

RESIDENCE

Inspired by

STARCE

FLOORPLANS



1ST RECOR



LEVEL 1 TYPE 1

TOTAL AREA	427.76 SQ.FT.	39.74 SQ.M.	
BALCONY AREA	101.72 SQ.FT.	9.45 SQ.M.	
SUITE AREA	326.04 SQ.FT.	30.29 SQ.M.	

UNIT 02, 03, 32, 33










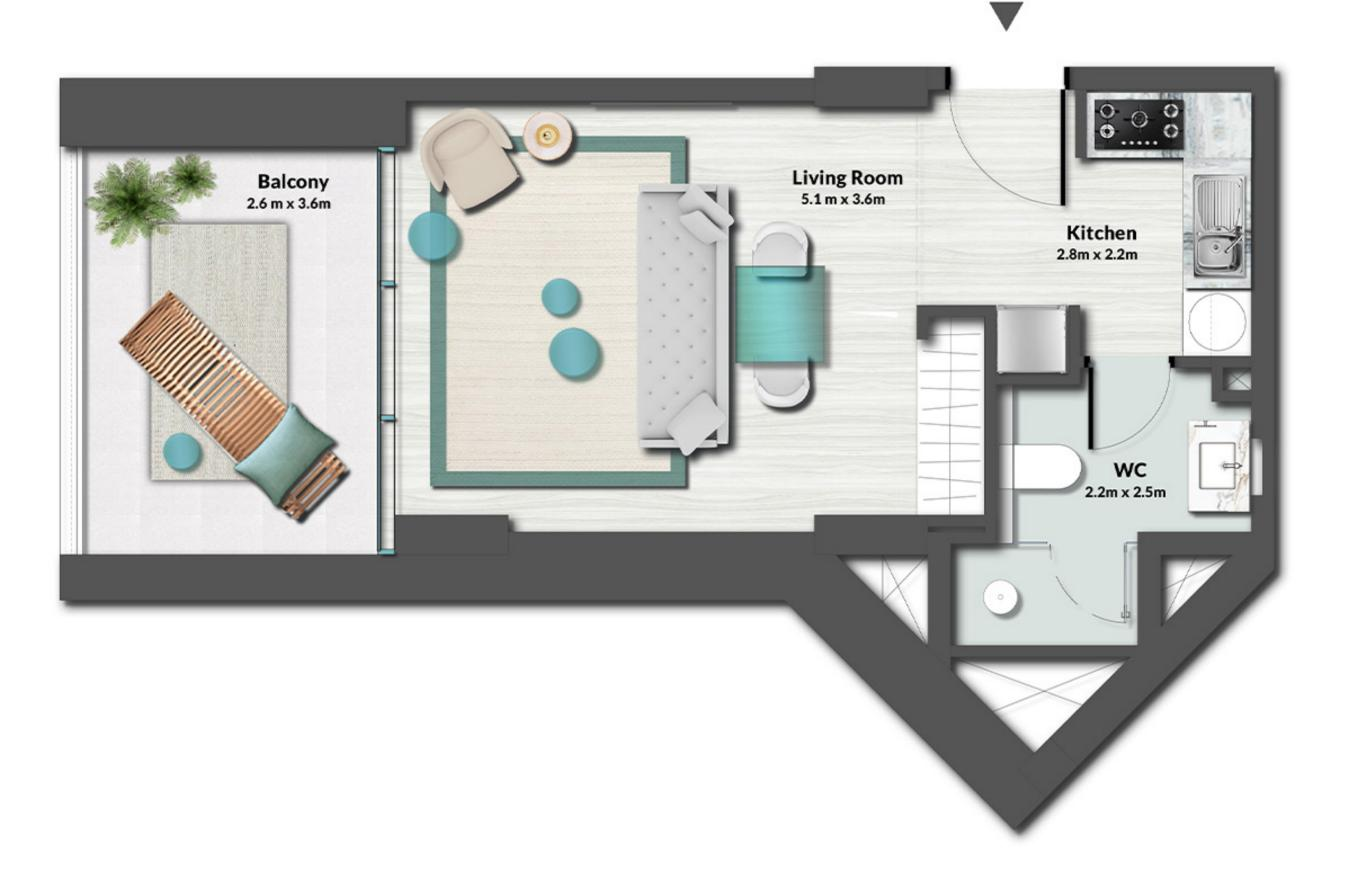


LEVEL 1 TYPE 2

SUITE AREA	373.51 SQ.FT.	34.70 SQ.M.	
BALCONY AREA	101.72 SQ.FT.	9.45 SQ.M.	
TOTAL AREA	475.23 SQ.FT.	44.15 SQ.M.	

UNIT 01, 21, 34












LEVEL 1 TYPE 3

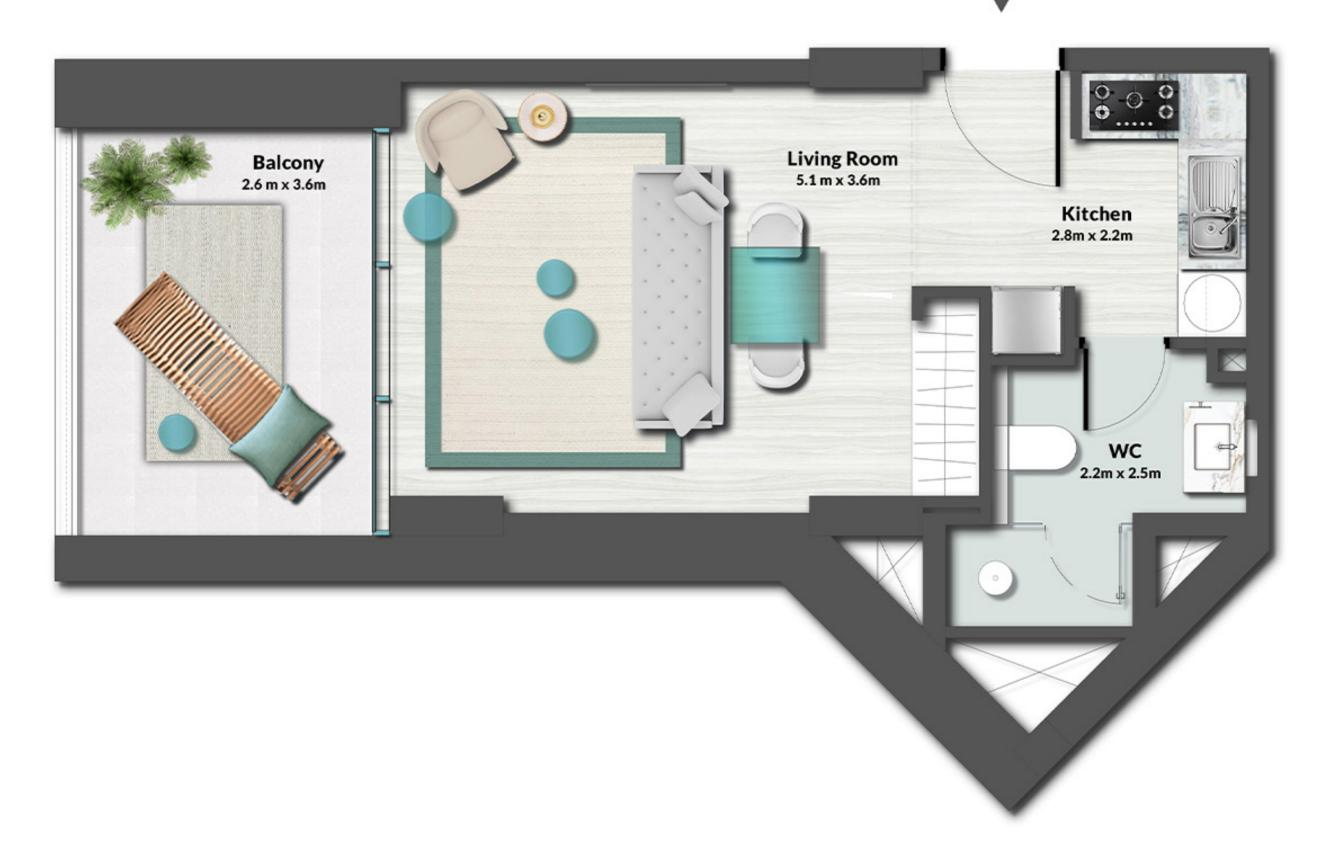
 SUITE AREA
 381.26 SQ.FT.
 35.42 SQ.M.

 BALCONY AREA
 101.72 SQ.FT.
 9.45 SQ.M.

 TOTAL AREA
 482.98 SQ.FT.
 44.87 SQ.M.

UNIT 09, 14, 26












LEVEL 1 TYPE 4

TOTAL AREA	429.48 SQ.FT.	39.90 SQ.M.	
BALCONY AREA	80.41 SQ.FT.	7.47 SQ.M.	
SUITE AREA	349.07 SQ.FT.	32.43 SQ.M.	

UNIT 25 ,22 ,13 ,10












LEVEL 1 TYPE 1

BALCONY AREA	165.01 SQ.FT.	15.33 SQ.M.	
TOTAL AREA	840.66 SQ.FT.	78.10 SQ.M.	

UNIT 04, 06, 07, 08, 15, 16, 17, 19, 20, 27, 28, 29, 31










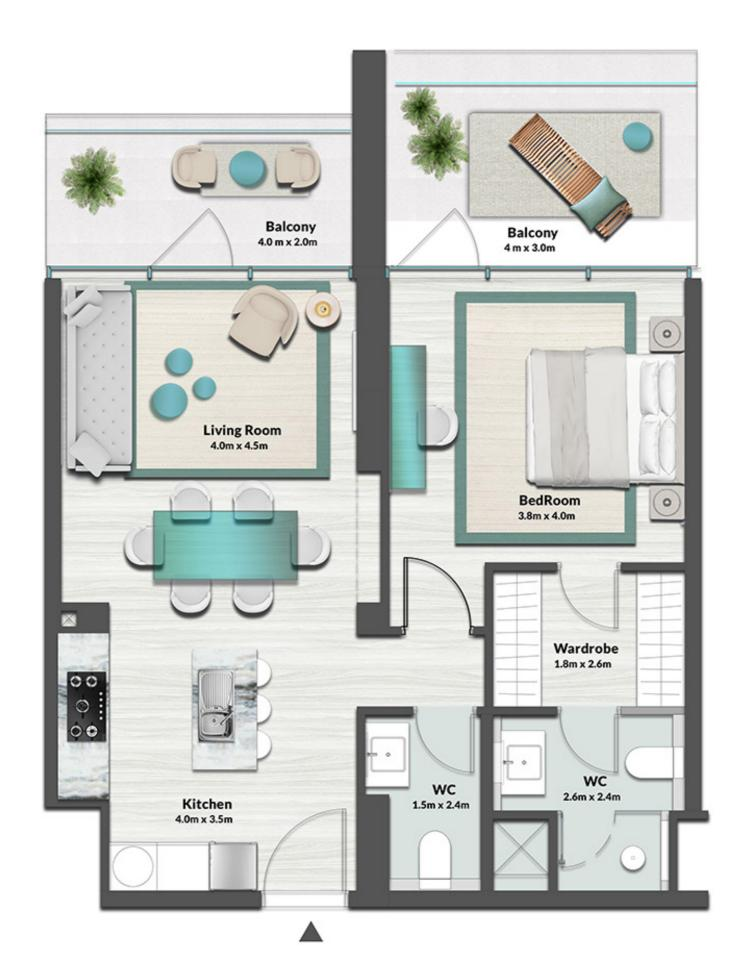


LEVEL 1 TYPE 3

TOTAL AREA	840.34 SQ.FT.	78.07 SQ.M.	
BALCONY AREA	177.60 SQ.FT.	16.50 SQ.M.	
SUITE AREA	662.73 SQ.FT.	61.57 SQ.M.	

UNIT 11, 12, 23, 24











LEVEL 1 TYPE 1

SUITE AREA	1,166.70 SQ.FT.	108.39 SQ.M.
BALCONY AREA	714.83 SQ.FT.	66.41 SQ.M.
TOTAL AREA	1,881.53 SQ.FT.	174.80 SQ.M.

UNIT 05, 18, 30









2ND RIOOR






LEVEL 2 TYPE 1

TOTAL AREA	431.74 SQ.FT.	40.11 SQ.M.	
BALCONY AREA	103.87 SQ.FT.	9.65 SQ.M.	
SUITE AREA	327.87 SQ.FT.	30.46 SQ.M.	

UNIT 02, 03, 32, 33







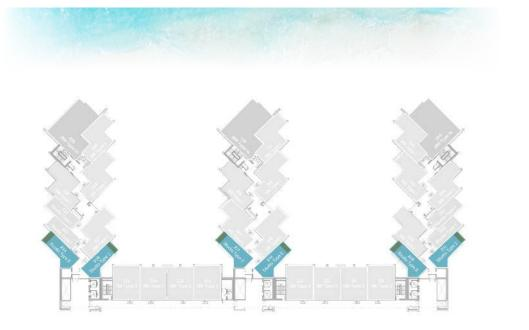


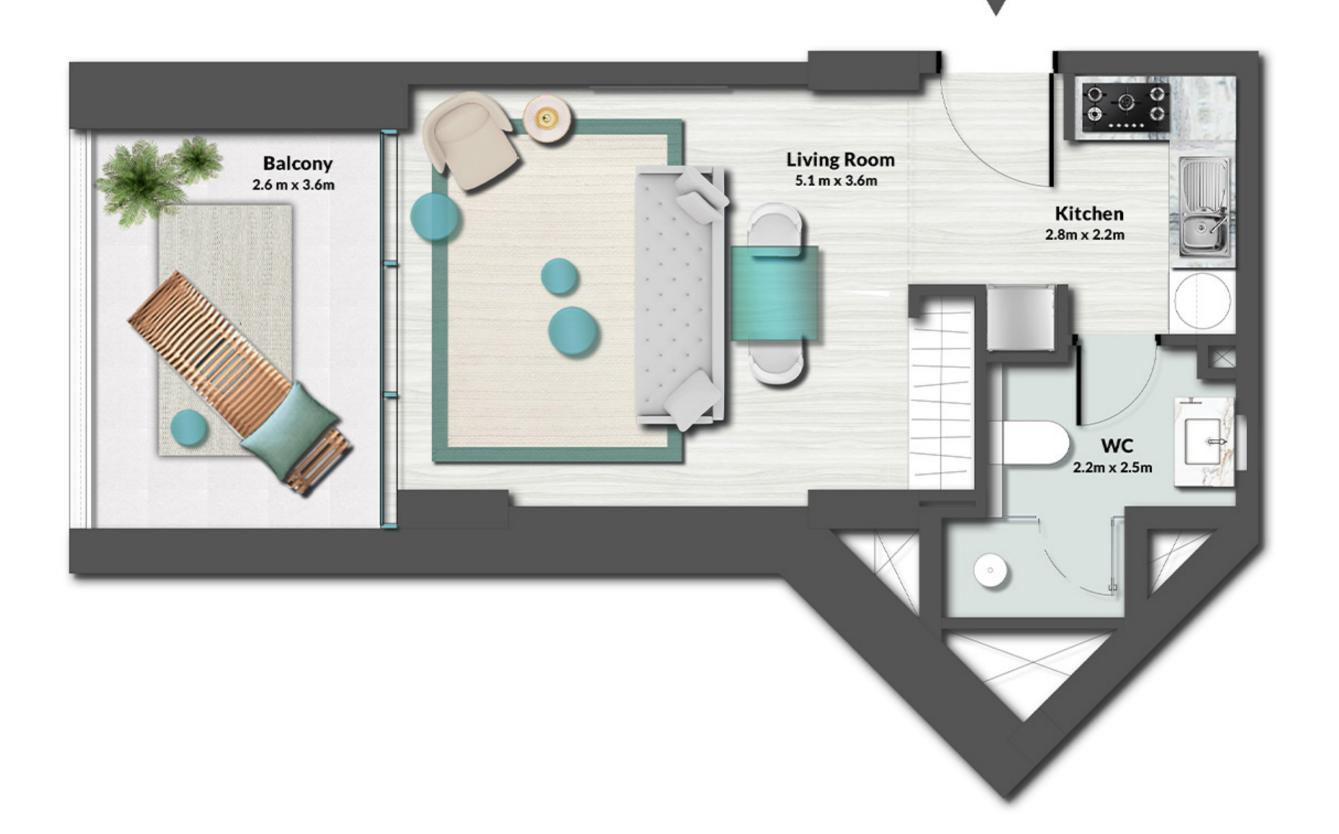


LEVEL 2 TYPE 2

SUITE AREA	351.98 SQ.FT.	32.70 SQ.M.	
BALCONY AREA	88.80 SQ.FT.	8.25 SQ.M.	
TOTAL AREA	440.78 SQ.FT.	40.95 SQ.M.	

UNIT 01, 09, 14, 21, 26, 34












LEVEL 2 TYPE 1

SUITE AREA	655.09 SQ.FT.	60.86 SQ.M.	
BALCONY AREA	138.32 SQ.FT.	12.85 SQ.M.	
TOTAL AREA	793.41 SQ.FT.	73.71 SQ.M.	

UNIT 04, 07, 08, 15, 16, 19, 20, 27, 28, 31







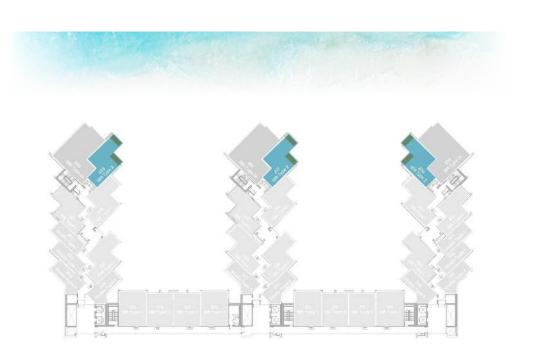




LEVEL 2 TYPE 2

TOTAL AREA	830.97 SQ.FT.	77.20 SQ.M.	
BALCONY AREA	148.43 SQ.FT.	13.79 SQ.M.	
SUITE AREA	682.54 SQ.FT.	63.41 SQ.M.	

UNIT 06, 17, 29







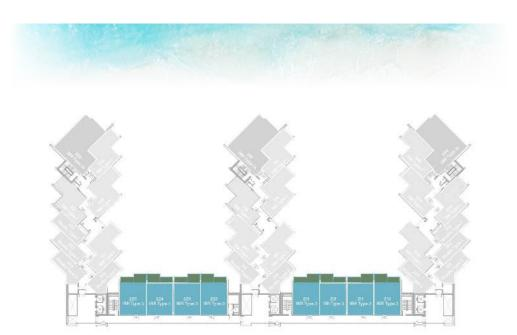




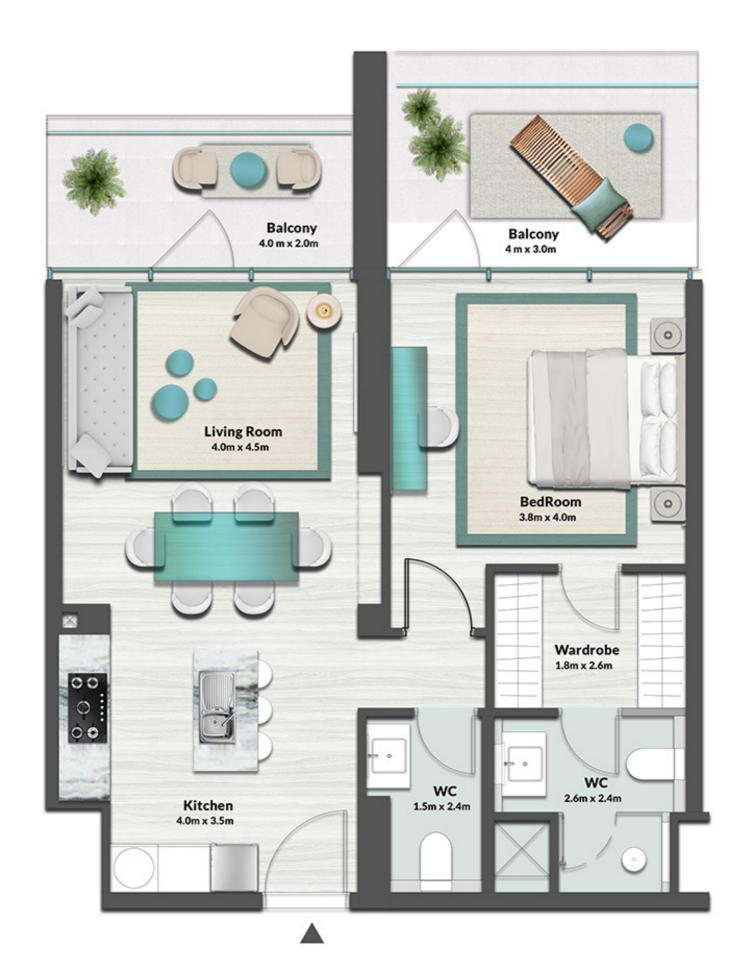
LEVEL 2 TYPE 3

TOTAL AREA	851.75 SQ.FT.	79.13 SQ.M.
BALCONY AREA	199.67 SQ.FT.	18.55 SQ.M.
SUITE AREA	652.08 SQ.FT.	60.58 SQ.M.

UNIT 10, 11, 12, 13, 22, 23, 24, 25







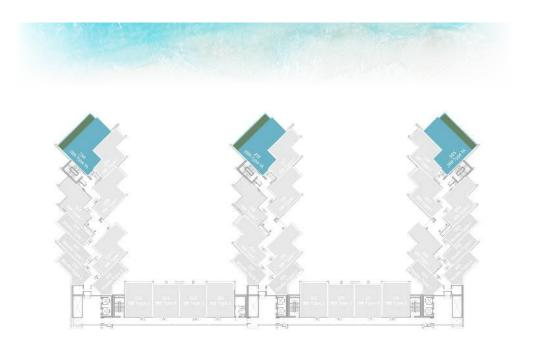




LEVEL 2 TYPE 1A

SUITE AREA	1,145.50 SQ.FT.	106.42 SQ.M.
BALCONY AREA	288.26 SQ.FT.	26.78 SQ.M.
TOTAL AREA	1,433.75 SQ.FT.	133.20 SQ.M.

UNIT 05, 18, 30









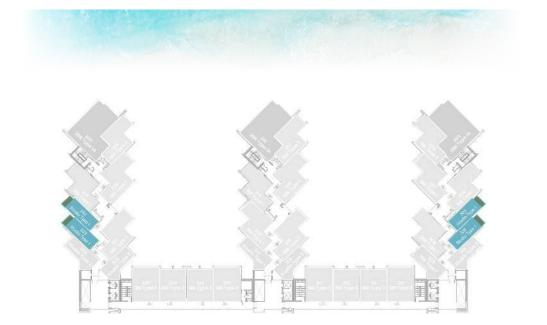
3RD RIOOR



LEVEL 3 TYPE 1

SUITE AREA	327.55 SQ.FT.	30.43 SQ.M.
BALCONY AREA	104.19 SQ.FT.	9.68 SQ.M.
TOTAL AREA	431.74 SQ.FT.	40.11 SQ.M.

UNIT 02, 03, 32, 33







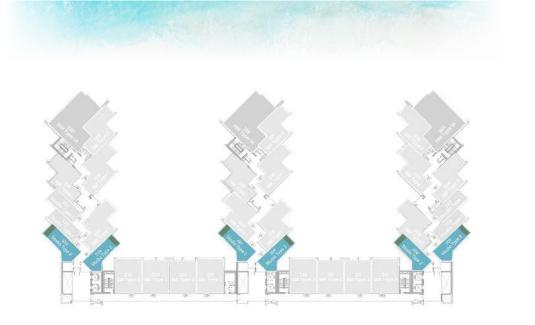


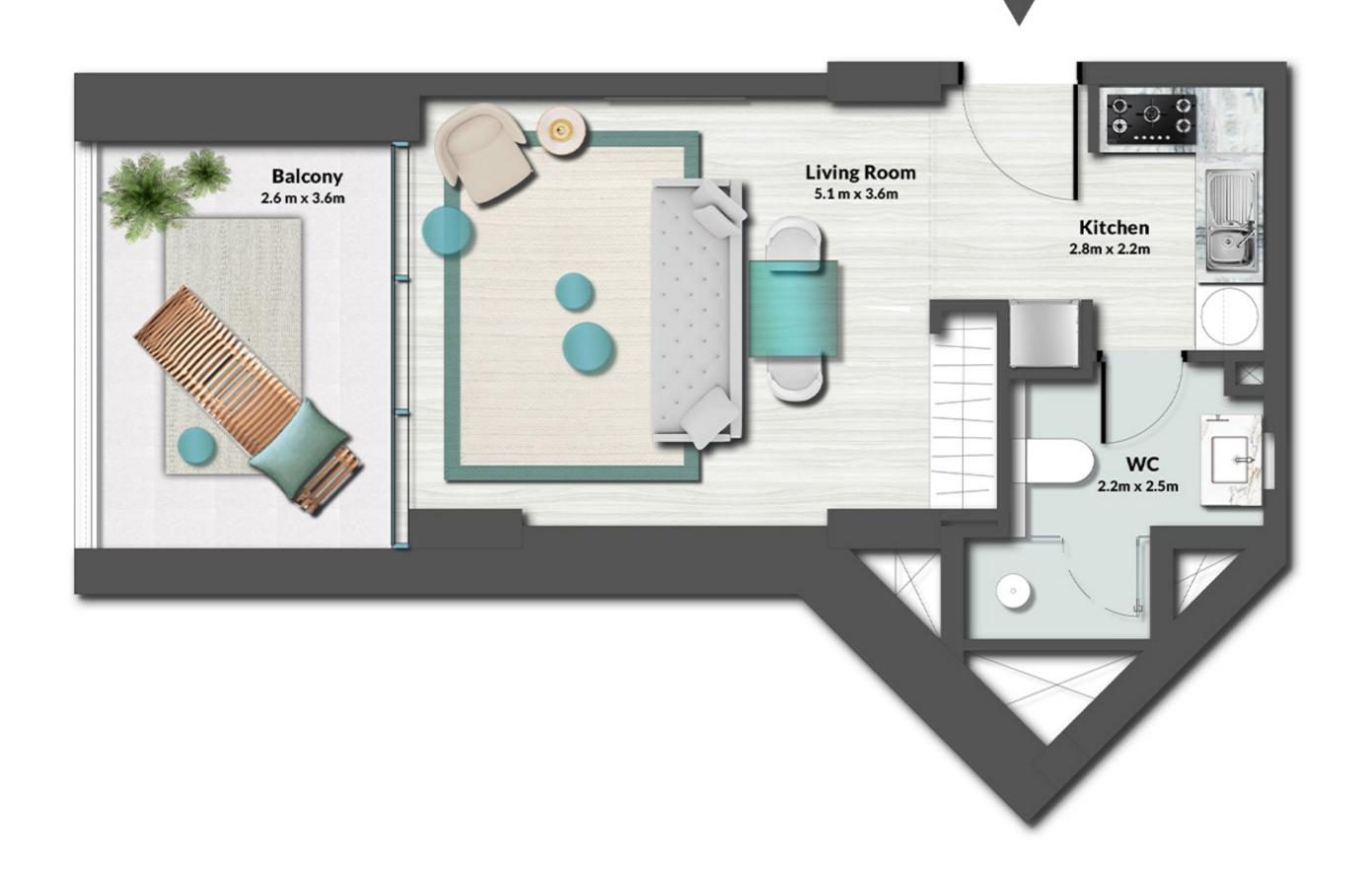


LEVEL 3 TYPE 2

TOTAL AREA	471.78 SQ.FT.	43.83 SQ.M.	_
BALCONY AREA	122.71 SQ.FT.	11.40 SQ.M.	
SUITE AREA	349.07 SQ.FT.	32.43 SQ.M.	

UNIT 01, 09, 14, 21, 26, 34











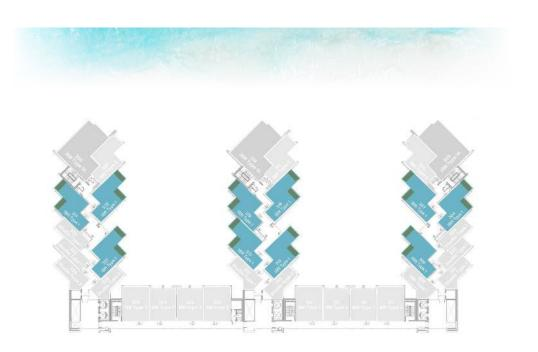
LEVEL 3 TYPE 1

 SUITE AREA
 651.32 SQ.FT.
 60.51 SQ.M.

 BALCONY AREA
 136.27 SQ.FT.
 12.66 SQ.M.

 TOTAL AREA
 787.60 SQ.FT.
 73.17 SQ.M.

UNIT 04, 07, 08, 15, 16, 19, 20, 27, 28, 31







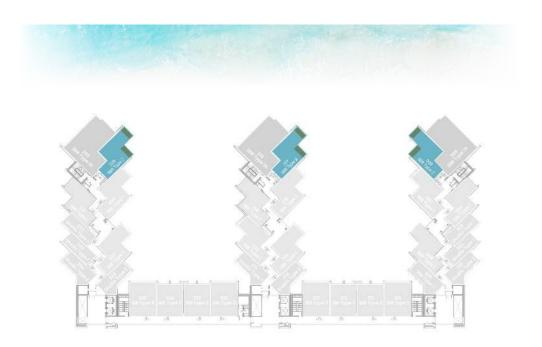




LEVEL 3 TYPE 2

TOTAL AREA	816.87 SQ.FT.	75.89 SQ.M.	
BALCONY AREA	134.33 SQ.FT.	12.48 SQ.M.	
SUITE AREA	682.54 SQ.FT.	63.41 SQ.M.	

UNIT 06, 17, 29











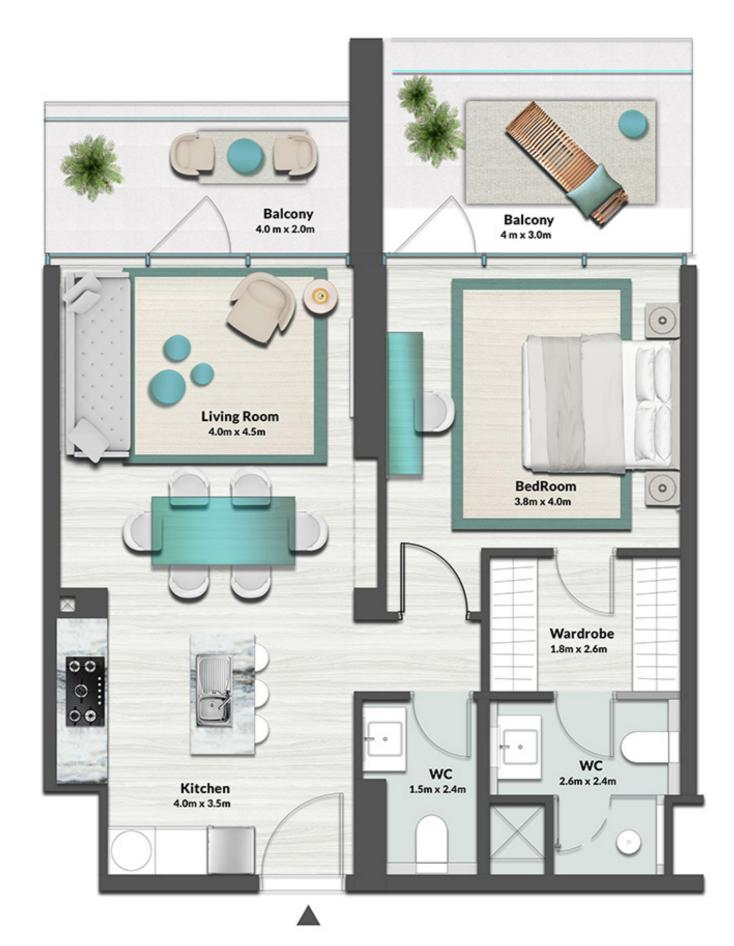
LEVEL 3 TYPE 3

SUITE AREA	652.08 SQ.FT.	60.58 SQ.M.	
BALCONY AREA	151.66 SQ.FT.	14.09 SQ.M.	
TOTAL AREA	803.74 SQ.FT.	74.67 SQ.M.	

UNIT 10, 11, 12, 13, 22, 23, 24, 25









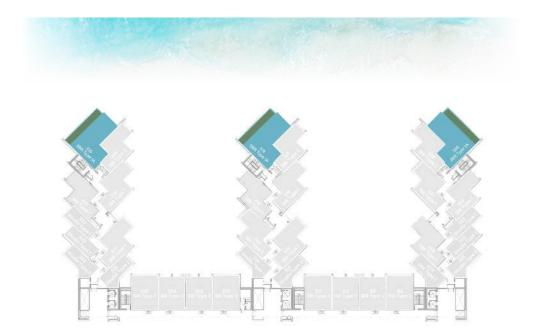




LEVEL 3 TYPE 1A

SUITE AREA	1,145.50 SQ.FT.	106.42 SQ.M.
BALCONY AREA	288.26 SQ.FT.	26.78 SQ.M.
TOTAL AREA	1,433.75 SQ.FT.	133.20 SQ.M.

UNIT 05, 18, 30









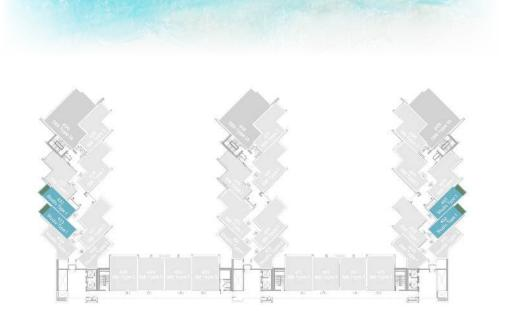
ATHERE ELECTRICAL SERVICE SERV



LEVEL 4 TYPE 1

TOTAL AREA	416.35 SQ.FT.	38.68 SQ.M.	
BALCONY AREA	88.80 SQ.FT.	8.25 SQ.M.	
SUITE AREA	327.55 SQ.FT.	30.43 SQ.M.	

UNIT 02, 03, 32, 33







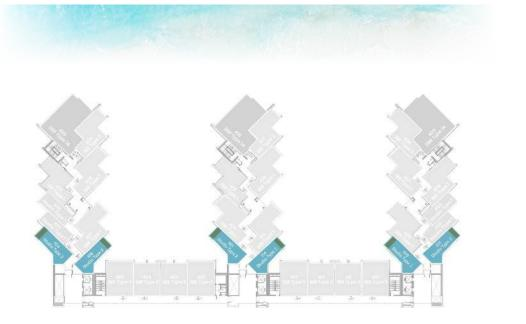


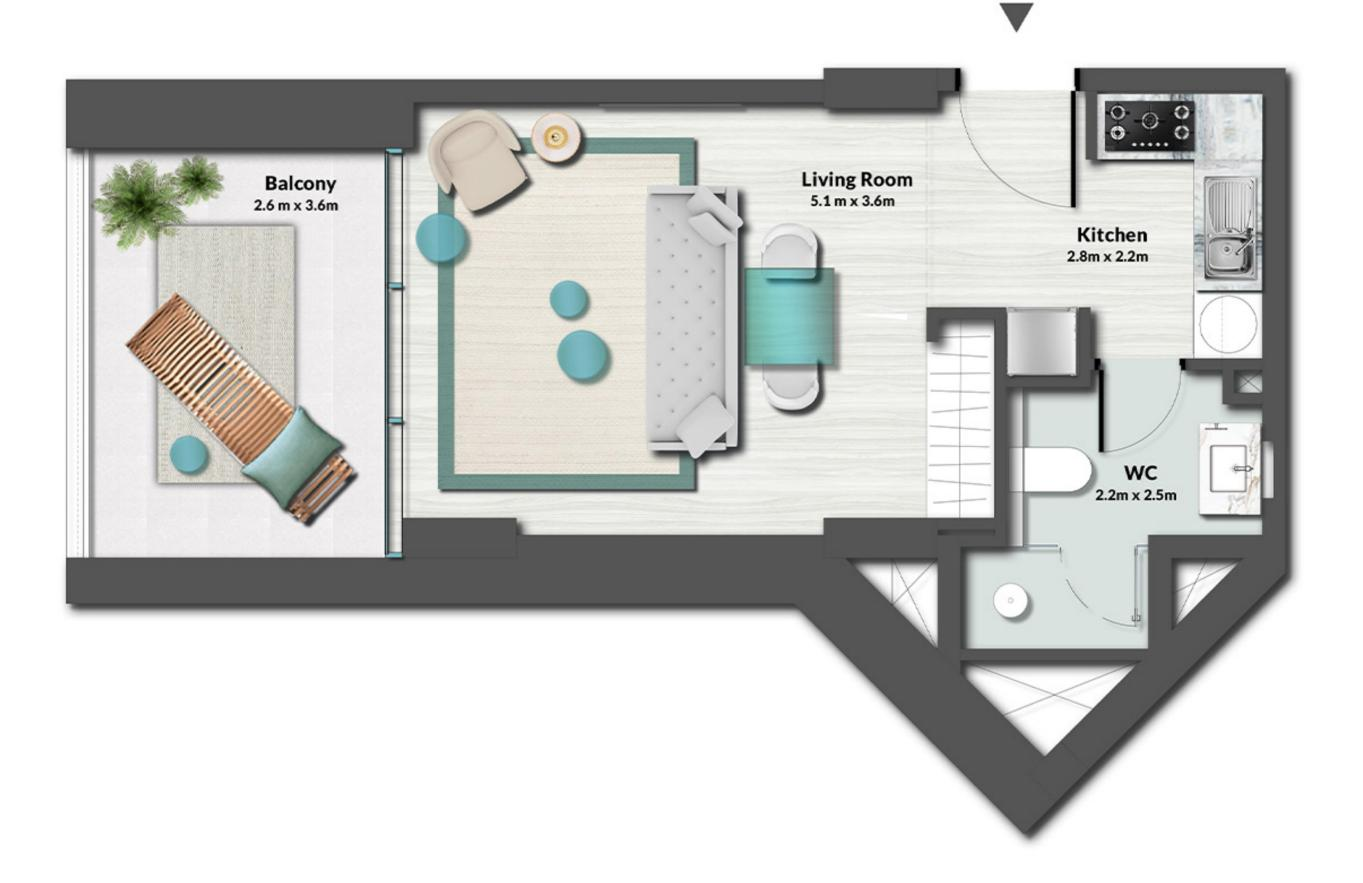


LEVEL 4 TYPE 2

TOTAL AREA	452.95 SQ.FT.	42.08 SQ.M.	
BALCONY AREA	103.87 SQ.FT.	9.65 SQ.M.	
SUITE AREA	349.07 SQ.FT.	32.43 SQ.M.	

UNIT 01, 09, 14, 21, 26, 34












LEVEL 4 TYPE 1

TOTAL AREA	793.30 SQ.FT.	73.70 SQ.M.	
BALCONY AREA	138.53 SQ.FT.	12.87 SQ.M.	
SUITE AREA	654.77 SQ.FT.	60.83 SQ.M.	

UNIT 04, 07, 08, 15, 16, 19, 20, 27, 28, 31









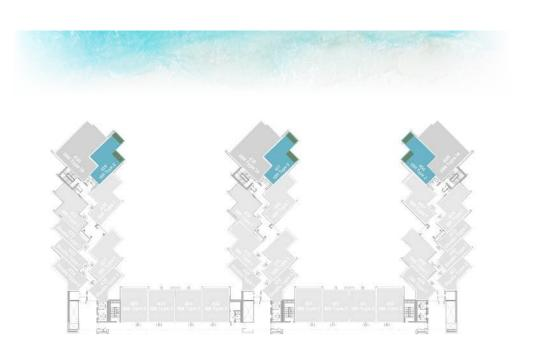


LEVEL 4 TYPE 2

TOTAL AREA	849.49 SQ.FT.	78.92 SQ.M.
BALCONY AREA	166.95 SQ.FT.	15.51 SQ.M.
SUITE AREA	682.54 SQ.FT.	63.41 SQ.M.

UNIT

06, 17, 29










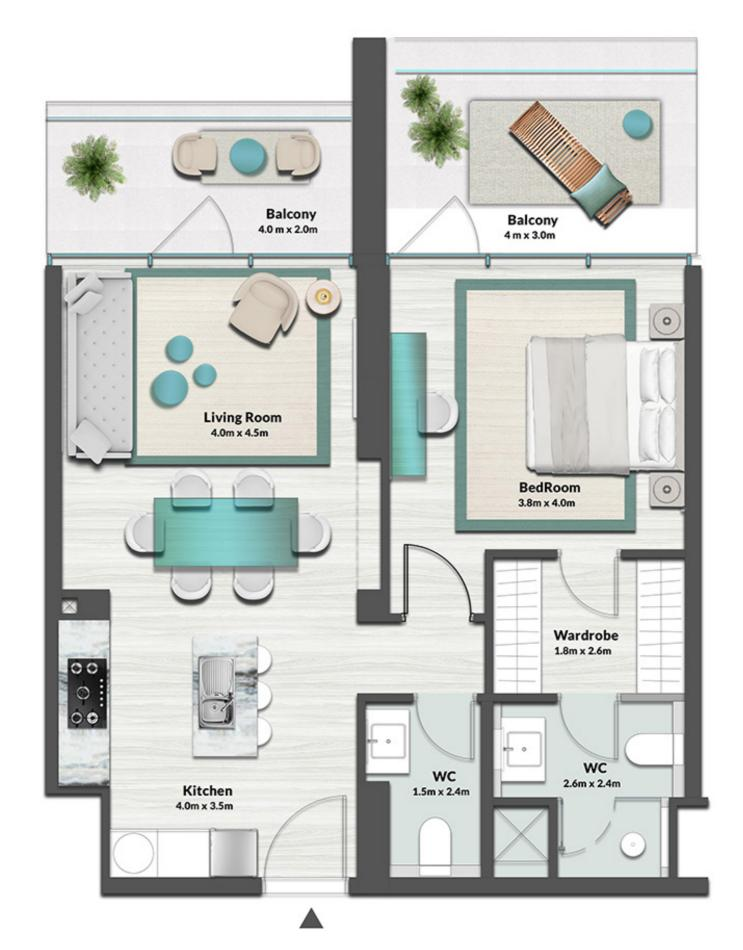


LEVEL 4 TYPE 3

SUITE AREA	652.08 SQ.FT.	60.58 SQ.M.	
BALCONY AREA	151.66 SQ.FT.	14.09 SQ.M.	
TOTAL AREA	803.74 SQ.FT.	74.67 SQ.M.	

UNIT 10, 11, 12, 13, 22, 23, 24, 25







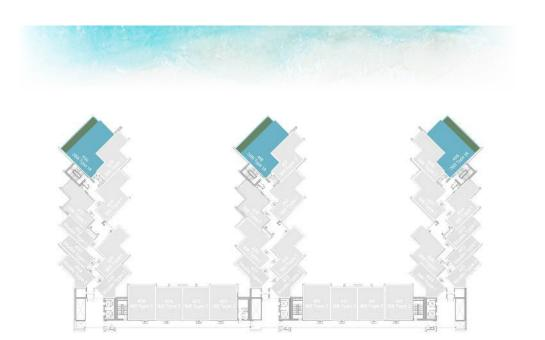




LEVEL 4 TYPE 1A

TOTAL AREA	1,433.75 SQ.FT.	133.20 SQ.M.	
BALCONY AREA	288.26 SQ.FT.	26.78 SQ.M.	
SUITE AREA	1,145.50 SQ.FT.	106.42 SQ.M.	

UNIT 05, 18, 30









51H FIOOR

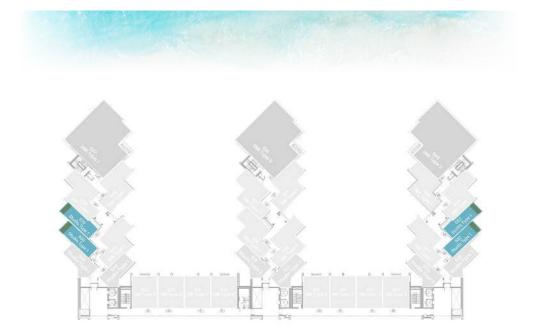




LEVEL 5 TYPE 1

SUITE AREA	328.19 SQ.FT.	30.49 SQ.M.	
BALCONY AREA	122.39 SQ.FT.	11.37 SQ.M.	
TOTAL AREA	450.58 SQ.FT.	41.86 SQ.M.	

UNIT 02, 03, 29, 30







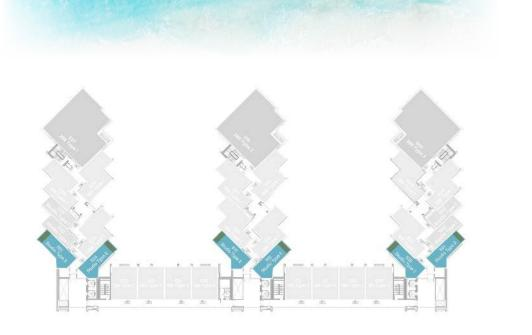


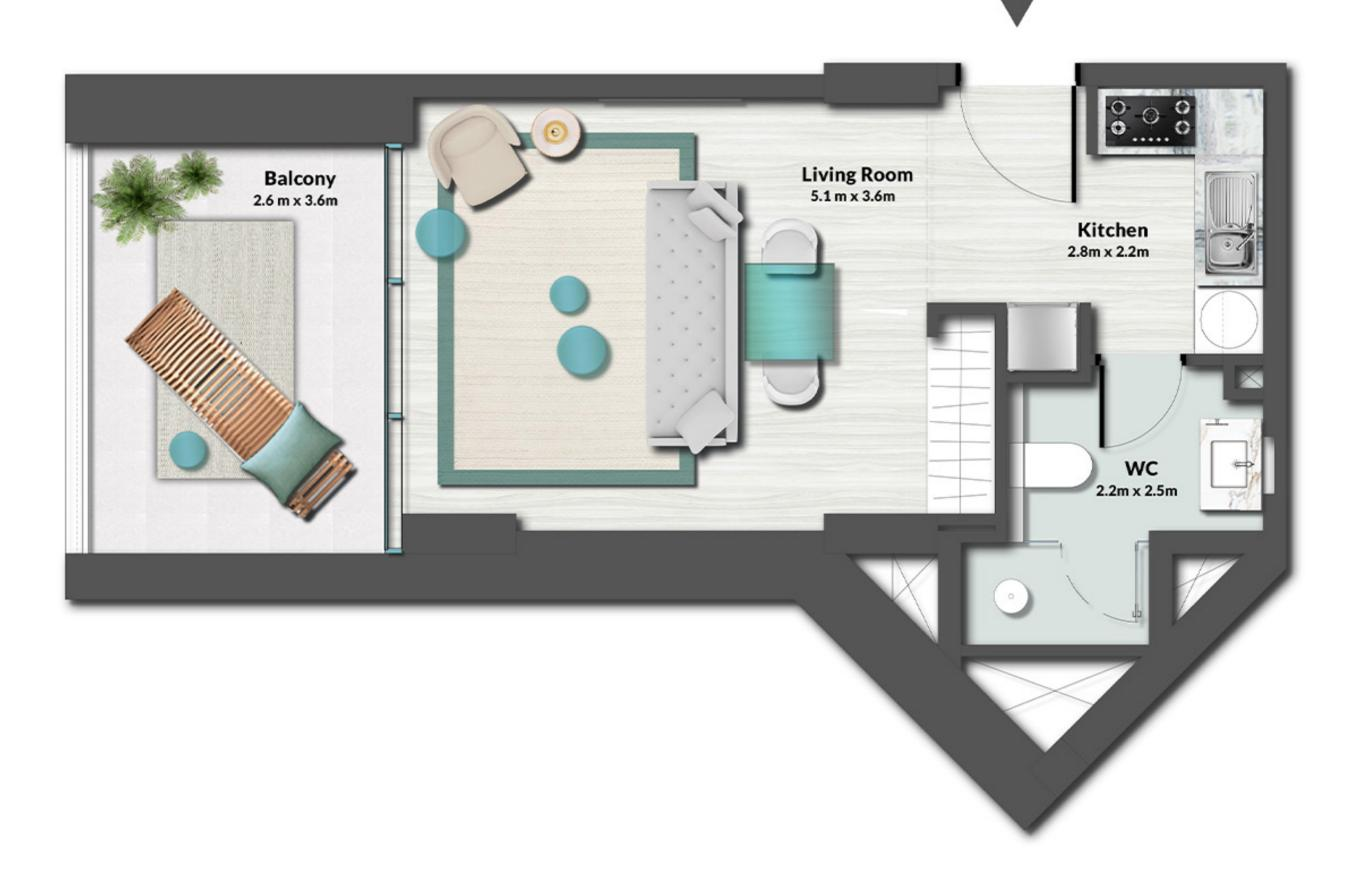


LEVEL 5 TYPE 2

TOTAL AREA	453.27 SQ.FT.	42.11 SQ.M.	
BALCONY AREA	104.19 SQ.FT.	9.68 SQ.M.	
SUITE AREA	349.07 SQ.FT.	32.43 SQ.M.	

UNIT 01, 08, 13, 19, 24, 31












LEVEL 5 TYPE 1

SUITE AREA	655.52 SQ.FT.	60.90 SQ.M.	
BALCONY AREA	170.93 SQ.FT.	15.88 SQ.M.	
TOTAL AREA	826.45 SQ.FT.	76.78 SQ.M.	

UNIT 04, 06, 07, 14, 15, 17, 18, 25, 26, 28












LEVEL 5 TYPE 3

SUITE AREA	652.08 SQ.FT.	60.58 SQ.M.	
BALCONY AREA	151.66 SQ.FT.	14.09 SQ.M.	
TOTAL AREA	803.74 SQ.FT.	74.67 SQ.M.	

UNIT 09, 10, 11, 12, 20, 21, 22, 23







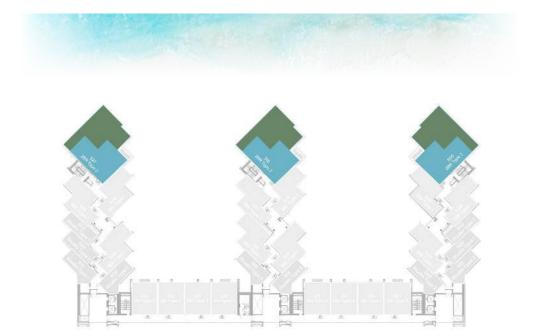




LEVEL 5 TYPE 2

TOTAL AREA	2,610.68 SQ.FT.	242.54 SQ.M.	
BALCONY AREA	1,318.36 SQ.FT.	122.48 SQ.M.	
SUITE AREA	1,292.32 SQ.FT.	120.06 SQ.M.	

UNIT 05, 16, 27










61H RIOOR



LEVEL 6 TYPE 1

TOTAL AREA	432.17 SQ.FT.	40.15 SQ.M.	
BALCONY AREA	104.19 SQ.FT.	9.68 SQ.M.	
SUITE AREA	327.98 SQ.FT.	30.47 SQ.M.	

UNIT 02, 03, 29, 30





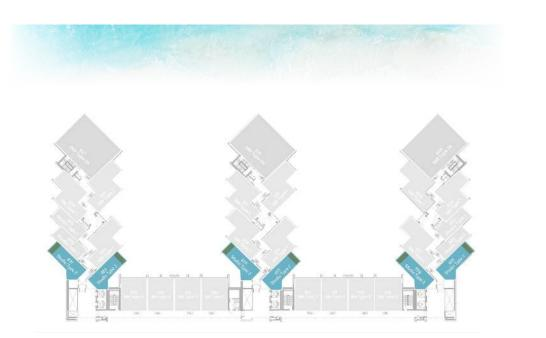


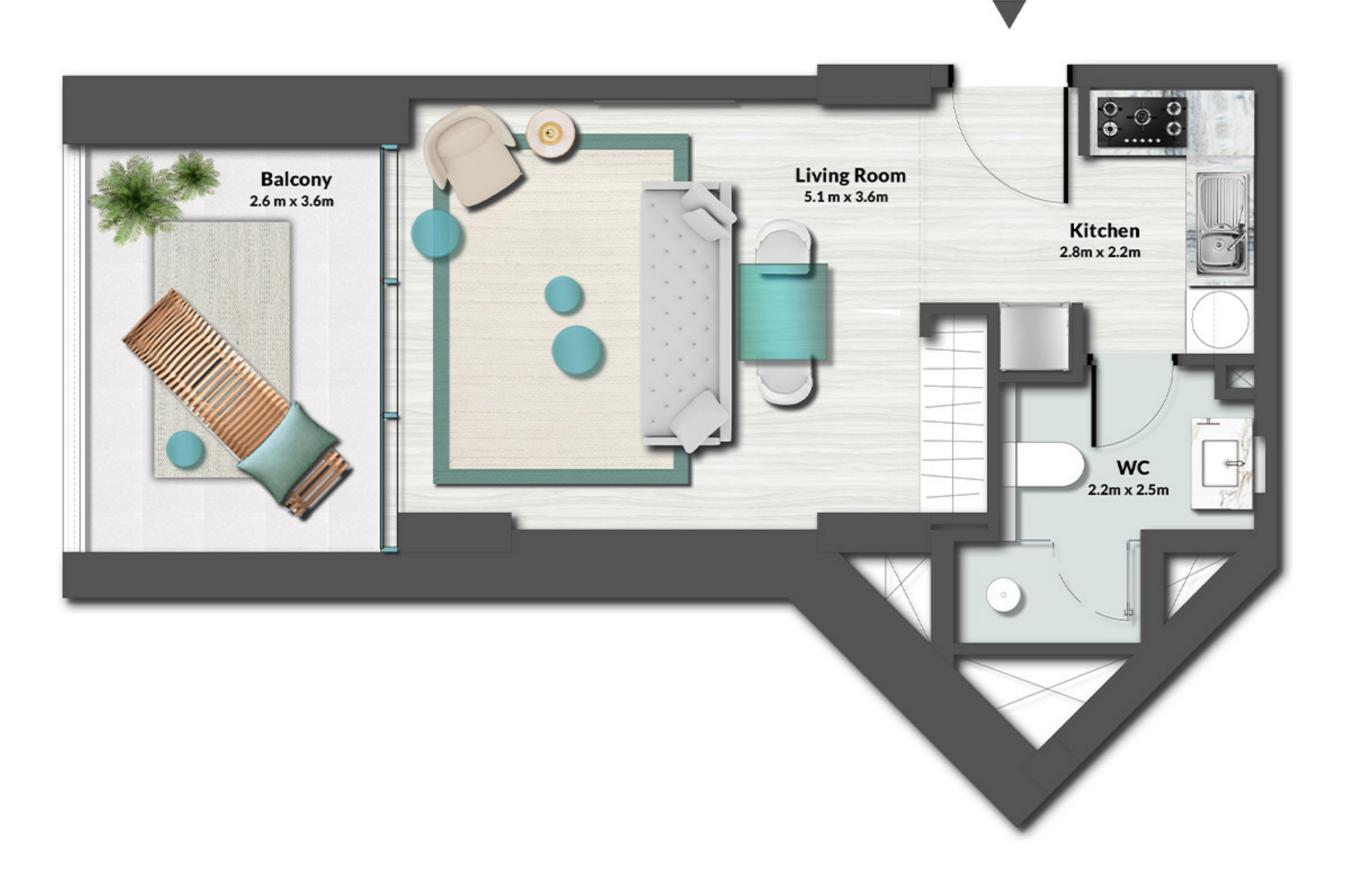


LEVEL 6 TYPE 2

TOTAL AREA	453.27 SQ.FT.	42.11 SQ.M.	
BALCONY AREA	104.19 SQ.FT.	9.68 SQ.M.	
SUITE AREA	349.07 SQ.FT.	32.43 SQ.M.	

UNIT 01, 08, 13, 19, 24, 31












LEVEL 6 TYPE 1

SUITE AREA	655.52 SQ.FT.	60.90 SQ.M.
BALCONY AREA	171.25 SQ.FT.	15.91 SQ.M.
TOTAL AREA	826.78 SQ.FT.	76.81 SQ.M.

UNIT 04, 06, 07, 14, 15, 17, 18, 25, 26, 28












LEVEL 6 TYPE 3

SUITE AREA	652.08 SQ.FT.	60.58 SQ.M.	
BALCONY AREA	151.66 SQ.FT.	14.09 SQ.M.	
TOTAL AREA	803.74 SQ.FT.	74.67 SQ.M.	

UNIT 09, 10, 11, 12, 20, 21, 22, 23







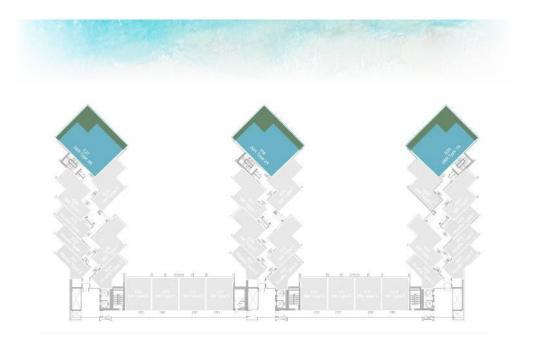




LEVEL 6 TYPE 2A

TOTAL AREA	1,987.13 SQ.FT.	184.61 SQ.M.	
BALCONY AREA	704.18 SQ.FT.	65.42 SQ.M.	
SUITE AREA	1,282.95 SQ.FT.	119.19 SQ.M.	

UNIT 05, 16, 27










7TH&STH FLOOR



LEVEL 7 & 8 TYPE 1

TOTAL AREA	416.78 SQ.FT.	38.72 SQ.M.	
BALCONY AREA	88.80 SQ.FT.	8.25 SQ.M.	
SUITE AREA	327.98 SQ.FT.	30.47 SQ.M.	

UNIT 02, 03, 29, 30







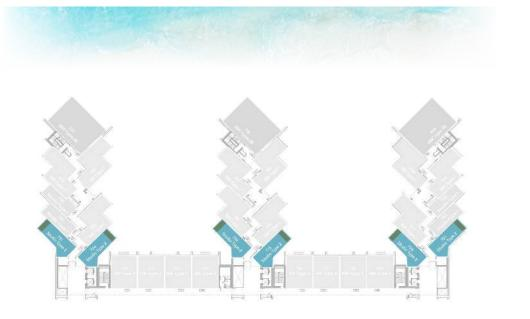


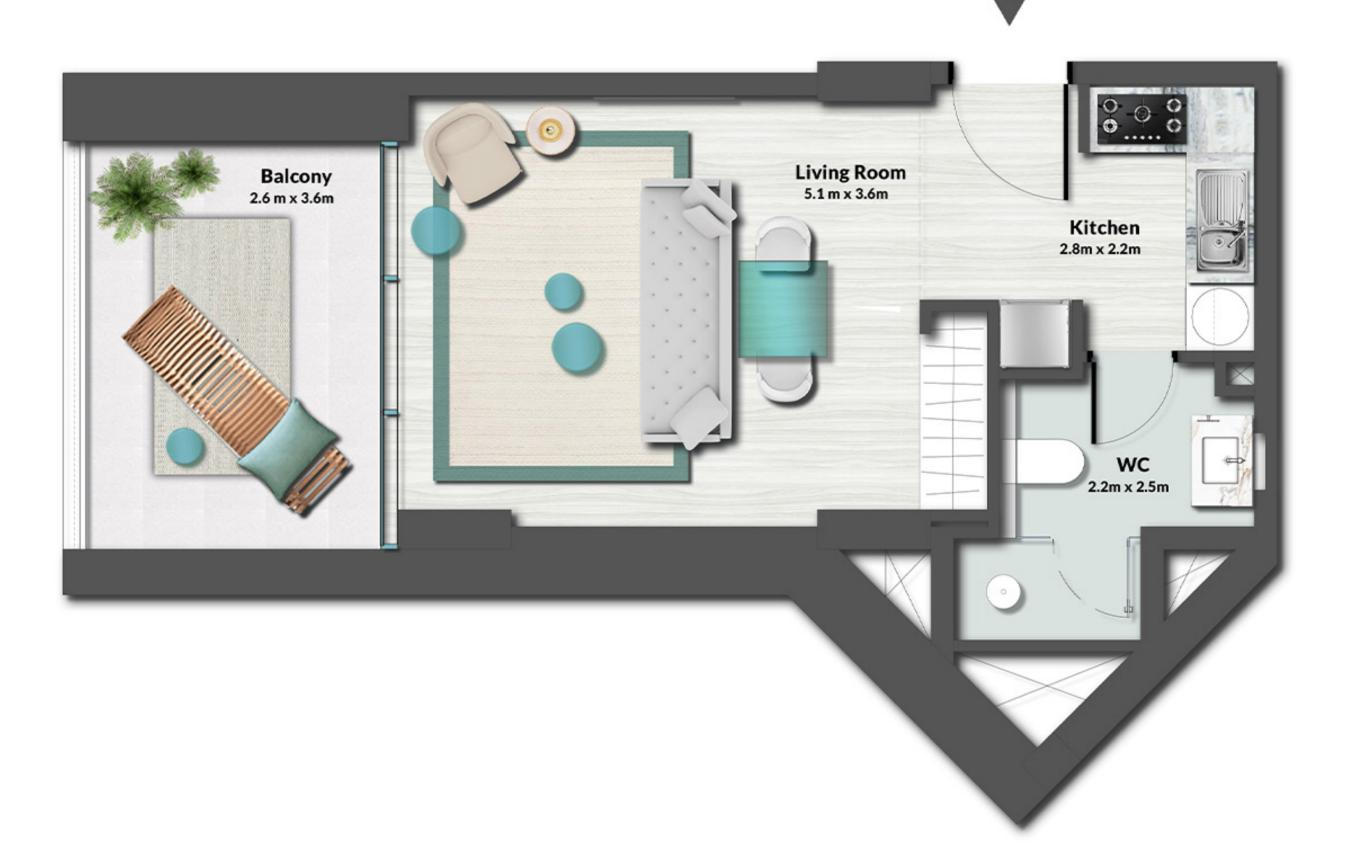


LEVEL 7 & 8 TYPE 2

SUITE AREA	349.40 SQ.FT.	32.46 SQ.M.
BALCONY AREA	103.87 SQ.FT.	9.65 SQ.M.
TOTAL AREA	453.27 SQ.FT.	42.11 SQ.M.

UNIT 01, 08, 13, 19, 24, 31












LEVEL 7 & 8 TYPE 1

TOTAL AREA	812.57 SQ.FT.	75.49 SQ.M.	
BALCONY AREA	156.72 SQ.FT.	14.56 SQ.M.	
SUITE AREA	655.85 SQ.FT.	60.93 SQ.M.	

UNIT 04, 06, 07, 14, 15, 17, 18, 25, 26, 28










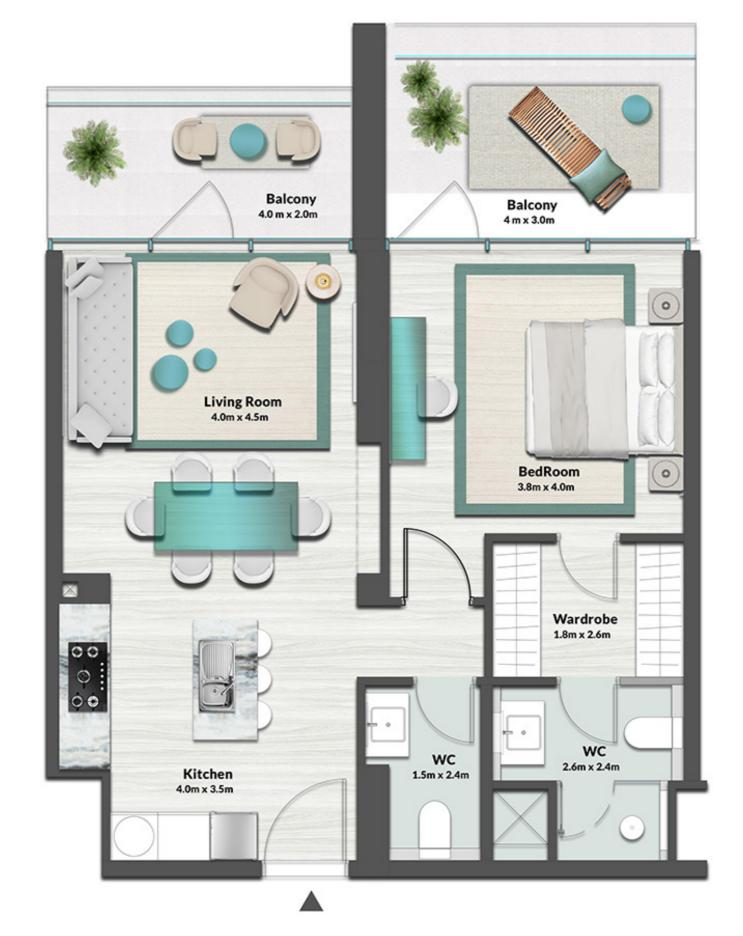


LEVEL 7 & 8 TYPE 3

SUITE AREA	652.08 SQ.FT.	60.58 SQ.M.	
BALCONY AREA	151.66 SQ.FT.	14.09 SQ.M.	
TOTAL AREA	803.74 SQ.FT.	74.67 SQ.M.	

UNIT 09, 10, 11, 12, 20, 21, 22, 23







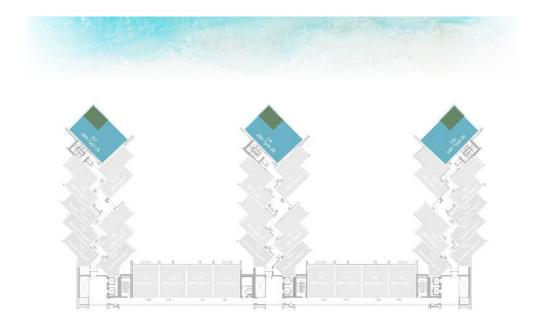




LEVEL 7 & 8 TYPE 2B

SUITE AREA	1,282.74 SQ.FT.	119.17 SQ.M.
BALCONY AREA	228.73 SQ.FT.	21.25 SQ.M.
TOTAL AREA	1,511.47 SQ.FT.	140.42 SQ.M.

UNIT 05, 16, 27









9TH FIOOR

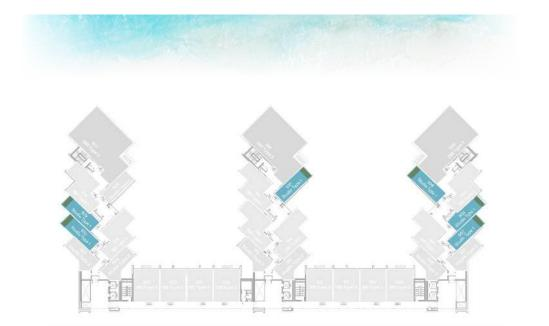




LEVEL 9 TYPE 1

TOTAL AREA	431.63 SQ.FT.	40.10 SQ.M.	
BALCONY AREA	103.87 SQ.FT.	9.65 SQ.M.	
SUITE AREA	327.76 SQ.FT.	30.45 SQ.M.	

UNIT 02, 03, 06, 15, 26, 29, 30







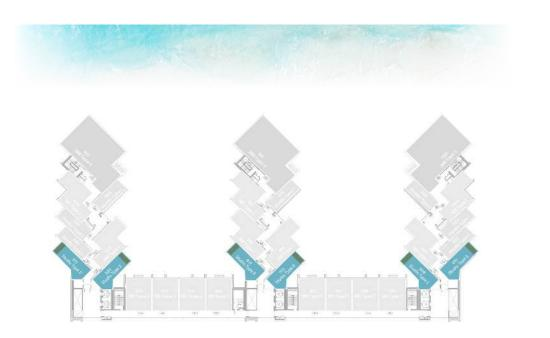


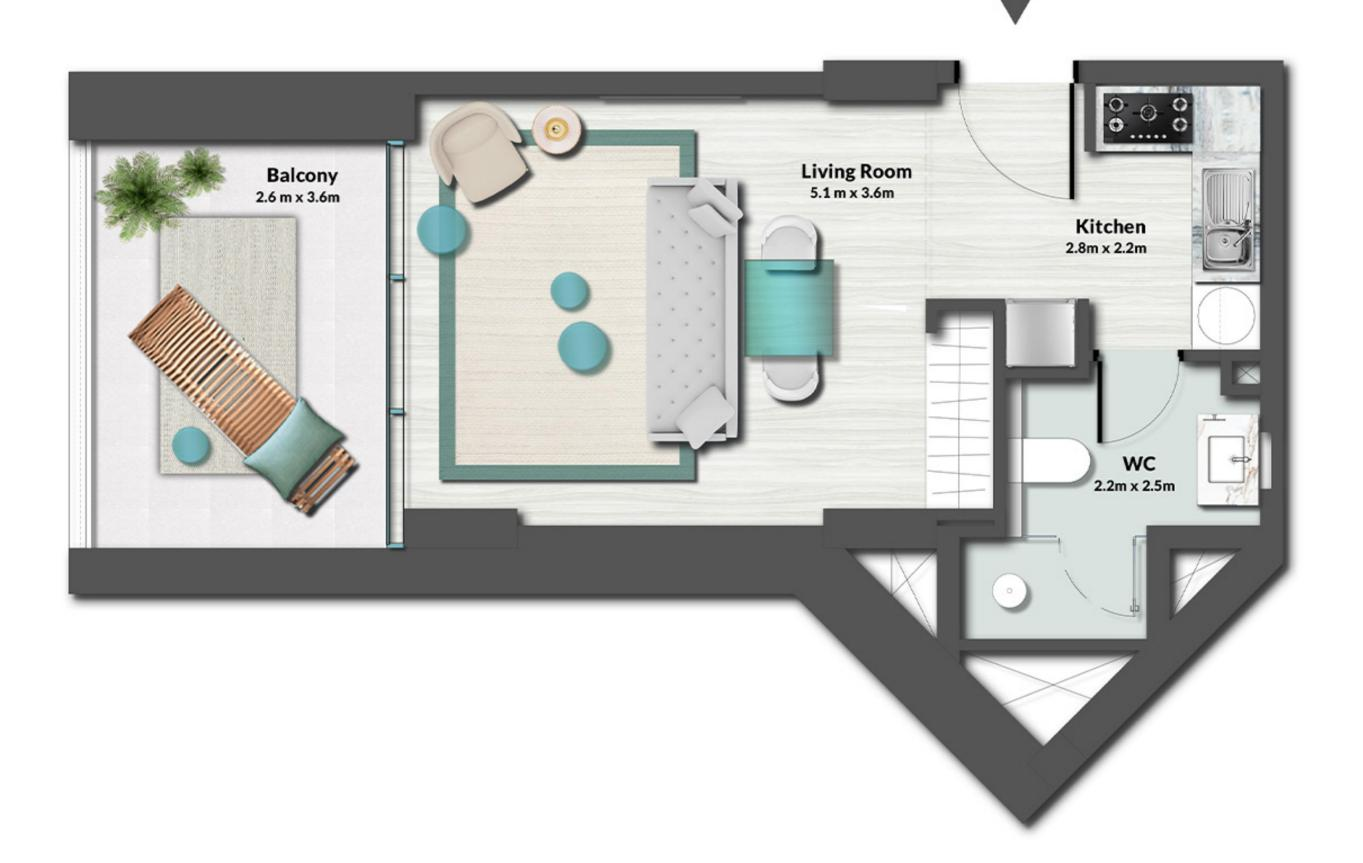


LEVEL 9 TYPE 2

TOTAL AREA	471.78 SQ.FT.	43.83 SQ.M.	
BALCONY AREA	122.71 SQ.FT.	11.40 SQ.M.	
SUITE AREA	349.07 SQ.FT.	32.43 SQ.M.	

UNIT 01, 08, 13, 19, 24, 31







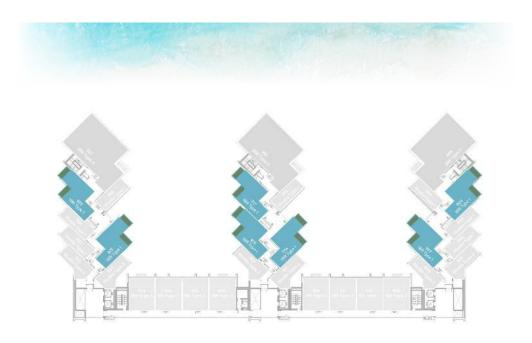




LEVEL 9 TYPE 1

SUITE AREA	655.31 SQ.FT.	60.88 SQ.M.
BALCONY AREA	138.32 SQ.FT.	12.85 SQ.M.
TOTAL AREA	793.62 SQ.FT.	73.73 SQ.M.

UNIT 04, 07, 14, 17, 18, 25, 28







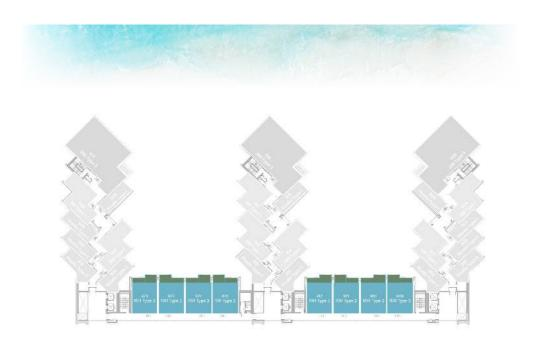


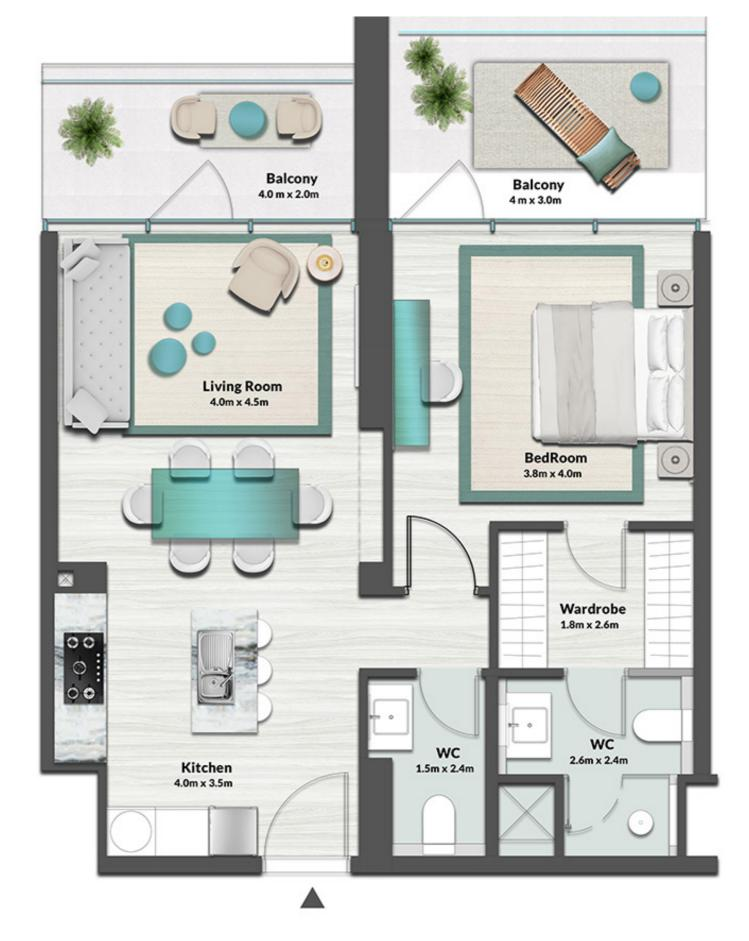


LEVEL 9 TYPE 3

SUITE AREA	652.08 SQ.FT.	60.58 SQ.M.	
BALCONY AREA	151.66 SQ.FT.	14.09 SQ.M.	
TOTAL AREA	803.74 SQ.FT.	74.67 SQ.M.	

UNIT 09, 10, 11, 12, 20, 21, 22, 23







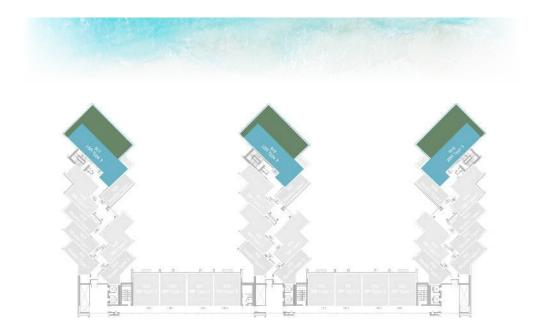




LEVEL 9 TYPE 3

TOTAL AREA	2,247.07 SQ.FT.	208.76 SQ.M.	_
BALCONY AREA	987.48 SQ.FT.	91.74 SQ.M.	
SUITE AREA	1,259.59 SQ.FT.	117.02 SQ.M.	

UNIT 05, 16, 27










10TH RIOOR



LEVEL 10 TYPE 1

TOTAL AREA	431.63 SQ.FT.	40.10 SQ.M.	
BALCONY AREA	104.19 SQ.FT.	9.68 SQ.M.	
SUITE AREA	327.44 SQ.FT.	30.42 SQ.M.	

UNIT 02, 03, 06, 15, 26, 29, 30







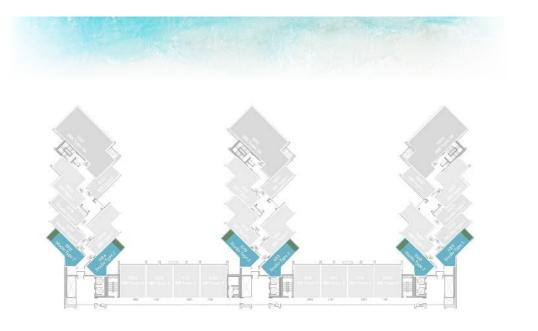


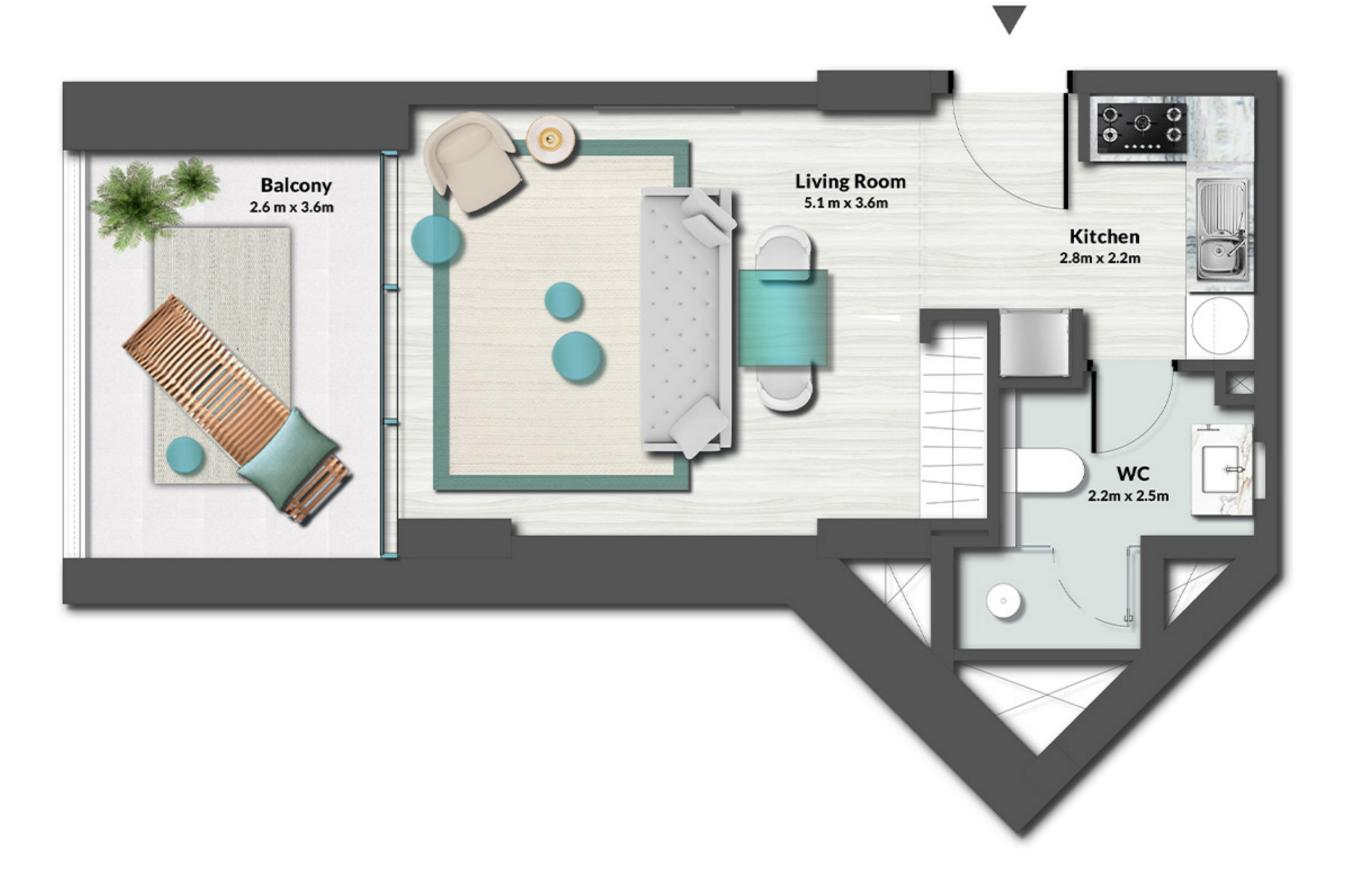


LEVEL 10 TYPE 2

SUITE AREA	349.07 SQ.FT.	32.43 SQ.M.
BALCONY AREA	88.80 SQ.FT.	8.25 SQ.M.
TOTAL AREA	437.88 SQ.FT.	40.68 SQ.M.

UNIT 01, 08, 13, 19, 24, 31







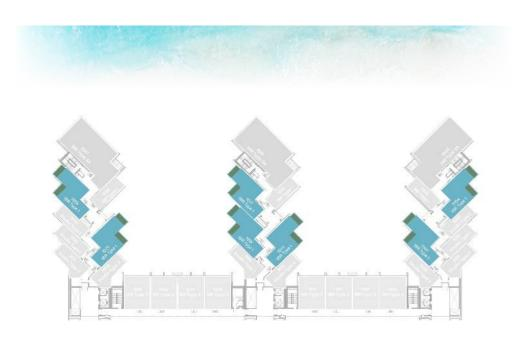




LEVEL 10 TYPE 1

SUITE AREA	651.32 SQ.FT.	60.51 SQ.M.
BALCONY AREA	136.38 SQ.FT.	12.67 SQ.M.
TOTAL AREA	787.70 SQ.FT.	73.18 SQ.M.

UNIT 04, 07, 14, 17, 18, 25, 28







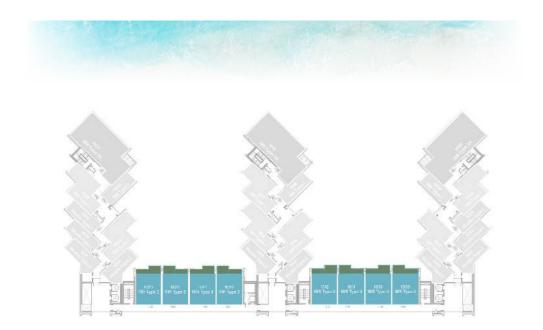


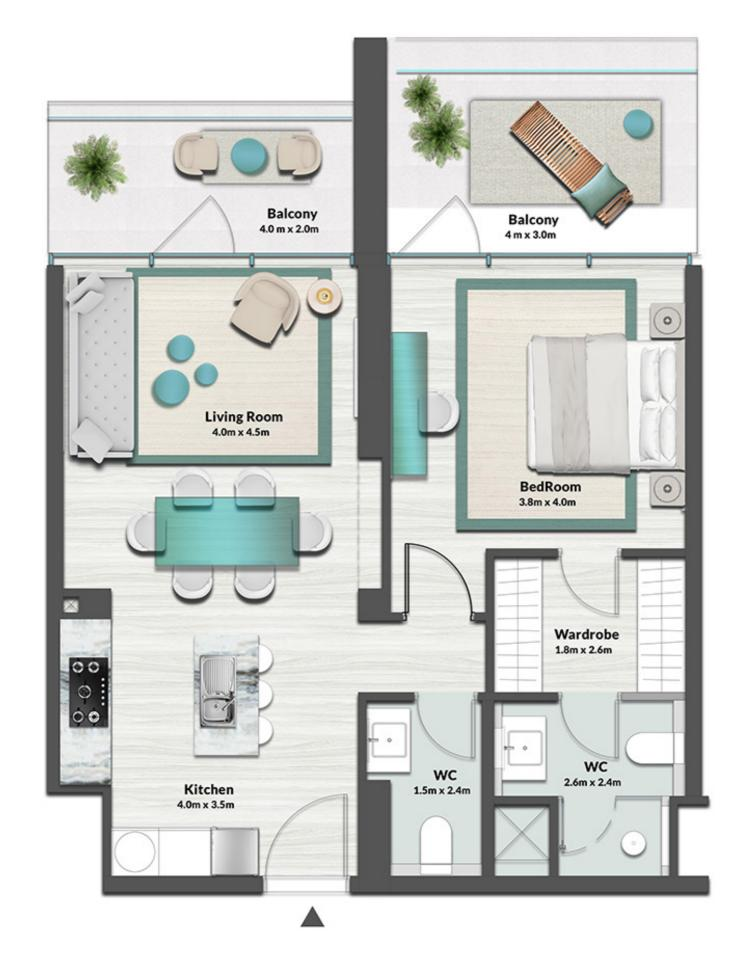


LEVEL 10 TYPE 3

TOTAL AREA	803.74 SQ.FT.	74.67 SQ.M.	
BALCONY AREA	151.66 SQ.FT.	14.09 SQ.M.	
SUITE AREA	652.08 SQ.FT.	60.58 SQ.M.	

UNIT 09, 10, 11, 12, 20, 21, 22, 23







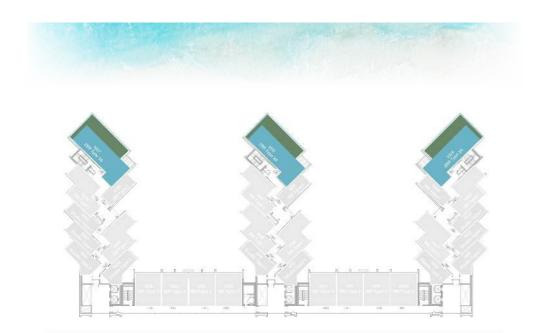




LEVEL 10 TYPE 3A

BALCONY AREA	699.33 SQ.FT.	64.97 SQ.M.	
TOTAL AREA	1,958.92 SQ.FT.	181.99 SQ.M.	

UNIT 05, 16, 27










11TH&12TH FIOOR



LEVEL 11 & 12 TYPE 1

BALCONY AREA 88.80 SQ.FT. 8.25 SQ.M.	

UNIT 02, 03, 06, 15, 26, 29, 30










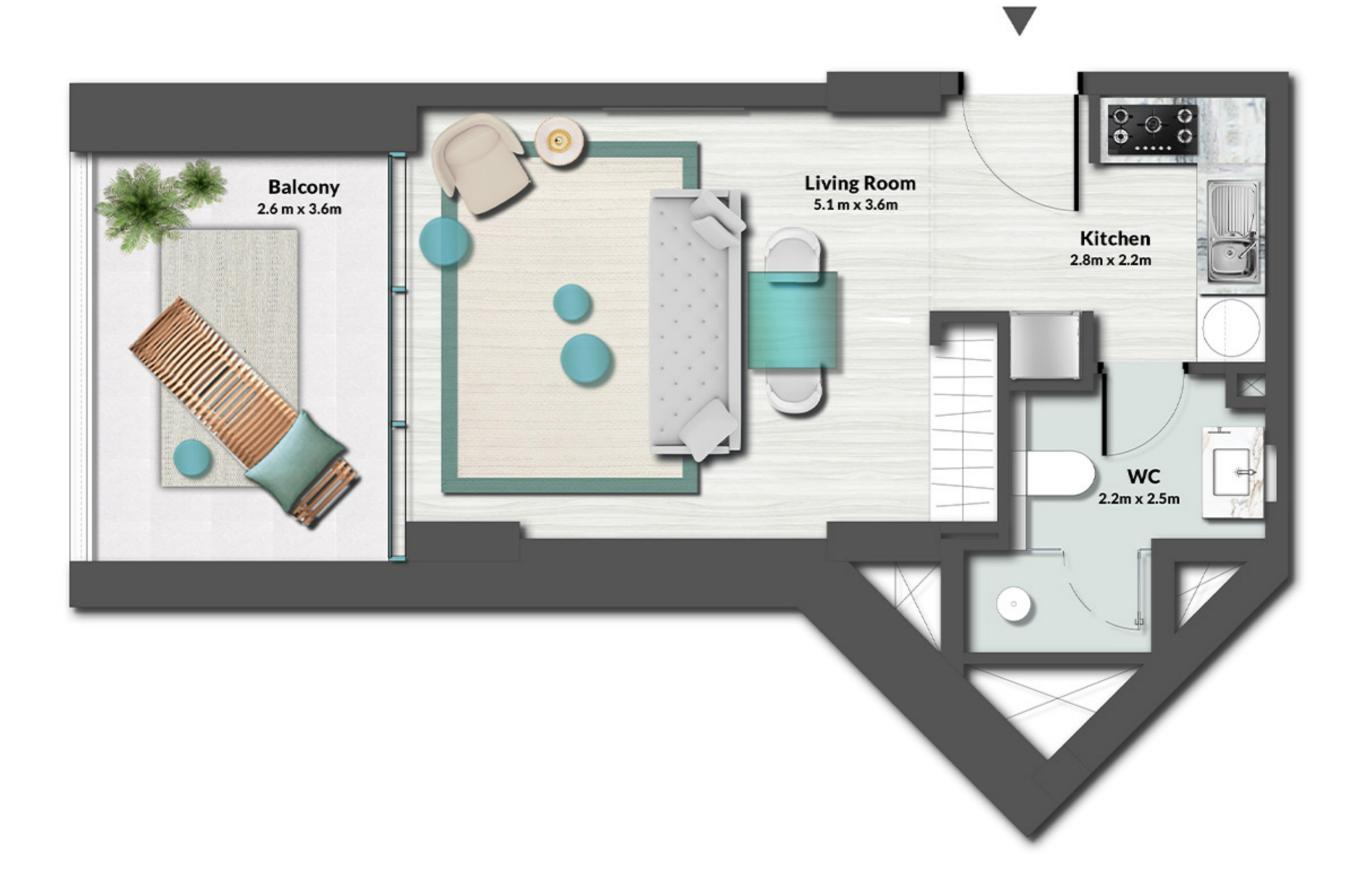


LEVEL 11 & 12 TYPE 2

TOTAL AREA	471.46 SQ.FT.	43.80 SQ.M.	
BALCONY AREA	122.39 SQ.FT.	11.37 SQ.M.	
SUITE AREA	349.07 SQ.FT.	32.43 SQ.M.	

UNIT 01, 08, 13, 19, 24, 31












LEVEL 11 & 12 TYPE 1

TOTAL AREA	806.43 SQ.FT.	74.92 SQ.M.	
BALCONY AREA	154.79 SQ.FT.	14.38 SQ.M.	
SUITE AREA	651.65 SQ.FT.	60.54 SQ.M.	

UNIT 04, 07, 14, 17, 18, 25, 28







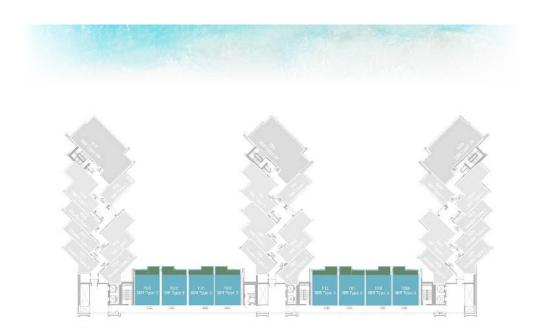


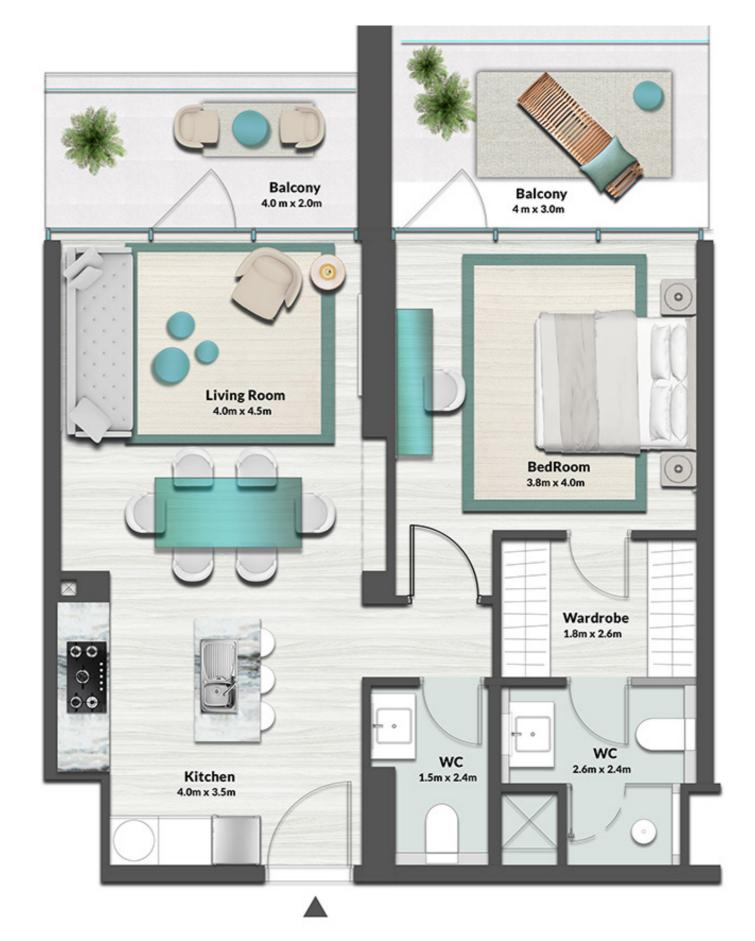


LEVEL 11 & 12 TYPE 3

SUITE AREA	652.08 SQ.FT.	60.58 SQ.M.	
BALCONY AREA	151.66 SQ.FT.	14.09 SQ.M.	
TOTAL AREA	803.74 SQ.FT.	74.67 SQ.M.	

UNIT 09, 10, 11, 12, 20, 21, 22, 23












LEVEL 11 & 12 TYPE 3B

SUITE AREA	1,259.49 SQ.FT.	117.01 SQ.M.
BALCONY AREA	540.46 SQ.FT.	50.21 SQ.M.
TOTAL AREA	1,799.94 SQ.FT.	167.22 SQ.M.

UNIT 05, 16, 27









DEVELOPED BY



EXCLUSIVE AGENTS

